


WOLF INSTITUTE FOR EARLY LEARNING THROUGH THE ARTS

Arts Across the Curriculum

with Wolf Trap Master Teaching Artists



Valerie Branch



Kofi Dennis



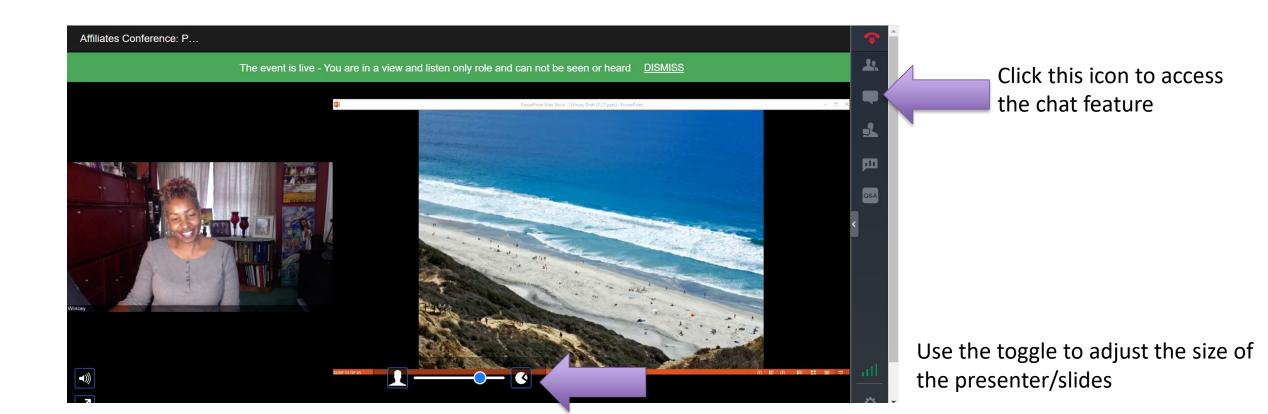
Penny Russell



Tips for Using BlueJeans



Submit comments/questions to "Everyone" via the chat button.





Penny Russell
Wolf Trap Master Teaching Artist
Puppetry





Classroom Character



- Create "Outdoor Ambassador"
- Reinforce expectations/social skills
- Review content
- Develop empathy
- Support transitions



Designing a Tree Prop







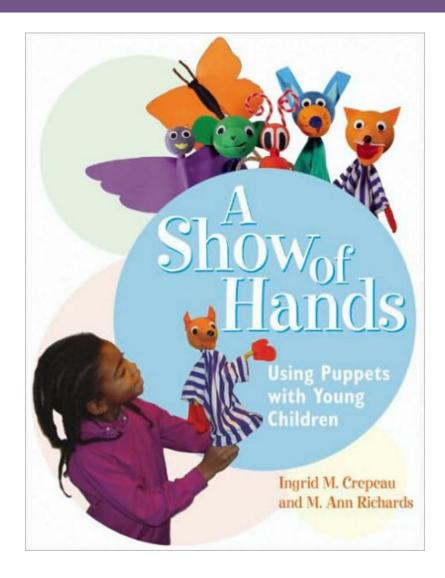
Using the Tree Prop to Support Learning

- Visual connection to the outdoors
- Puppet stage
- Tree identification
- Seasons
- Habitat



Creating and Using Puppets (Rod, Finger, Object) to Support:

- Language Development—especially for English Language Learners and Visual Thinkers
- Visual Tracking—figure/ground perception
- Gross Motor Movement





Valerie Branch
Wolf Trap Master Teaching Artist
Dance





Pass the Dance

- Self-expression
- Collaboration
- Turn-taking
- Responsible decision-making



NON-LOCOMOTOR MOVEMENTS		
TWIST	WIGGLE	
SHAKE	BEND	
CIRCLE	TURN	
STRETCH	MELT	
RISE	FALL	
CURVE	CARVE	
PUSH	PULL	
KICK	SWAY	



Step One: Begin with one non-locomotor movement



NON-LOCOMOTOR MOVEMENTS		
TWIST	WIGGLE	
SHAKE	BEND	
CIRCLE	TURN	
STRETCH	MELT	
RISE	FALL	
CURVE	CARVE	
PUSH	PULL	
KICK	SWAY	



Step Two: Add additional non-locomotor movements



NON-LOCOMOTOR MOVEMENTS		
TWIST	WIGGLE	
SHAKE	BEND	
CIRCLE	TURN	
STRETCH	MELT	
RISE	FALL	
CURVE	CARVE	
PUSH	PULL	
KICK	SWAY	



Step Three: Get creative!



NON-LOCOMOTOR MOVEMENTS		
TWIST	WIGGLE	
SHAKE	BEND	
CIRCLE	TURN	
STRETCH	MELT	
RISE	FALL	
CURVE	CARVE	
PUSH	PULL	
KICK	SWAY	



Pass the Dance Tips!

- "Pass" the dance to the person next to you using a cue like "ready and pass"
- Describe the children's movements with detail



Choreography

- Explore high, middle, low levels
- Create frozen poses
- Opportunities for self-expression



Kofi Dennis Wolf Trap Master Teaching Artist Music/Drama





Actor's Tools Song, Kofi Dennis

Do you know what actors do?

When they use their actors tools?

Actors, Actors, Use their VOICE!

Actors, Actors, Use their **BODY!**

Actors use their IMAGINATION!


To share their stories all around!



Elements of Drama

- Plot
 - Narrator/storyteller
- Setting
 - Environment
- Character
 - Body, voice, imagination, emotion
- Props/Costumes





Wright, Maureen, and Will Hillenbrand. Share, Big Bear Share! Two Lions, 2017.



Wright, Maureen, and Will Hillenbrand. Share, Big Bear Share! Two Lions, 2017.



Elements of Drama

- Plot
 - Narrator/storyteller
- Setting
 - Environment
- Character
 - Body, voice, imagination, emotion
- Props/Costumes



Q & A





STAY CONNECTED WITH WOLF TRAP EDUCATION



